

## MANAGING CLOTHES ACCESS TYPE SLING

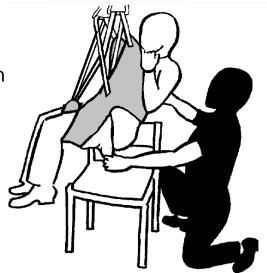


- Undo fastening of trousers/belt/skirt etc.
- Position clothing down as far a possible.
- Fit sling as per Moving and Handling Care Plan.

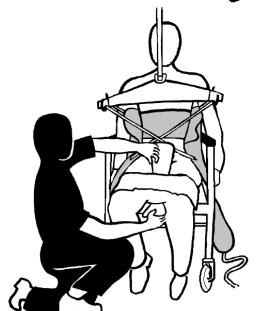


2

 When hoisted, position clothing down further over the buttocks.



- 3
- Hoist down onto commode/toilet.
- Remove leg sections of sling.
- Lower clothes further down over the knees.
- Remove continence pad (if worn).









## MANAGING CLOTHES IN AN ACCESS TYPE SLING



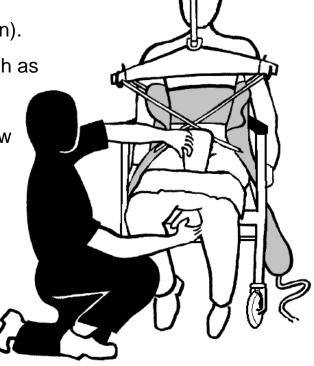
## After toileting

• Position continence pad (if worn).

Position clothing up legs as high as

possible.

 Re-fit leg sections of sling below gathered clothes.





Hoist person.

Adjust continence pad into position.

• Position clothes up over buttocks.

Hoist person back down,

remove sling and fasten clothing.





